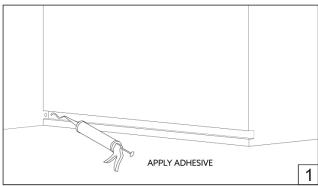


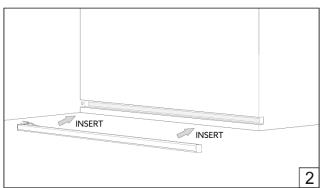
## **Opaline S Installation Guide**

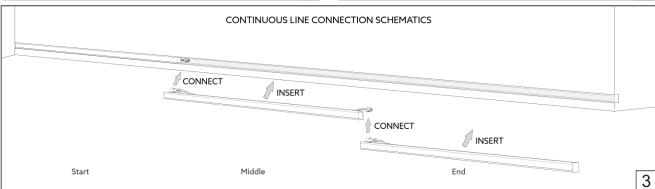
Safety information

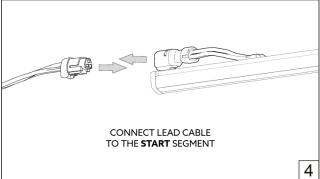


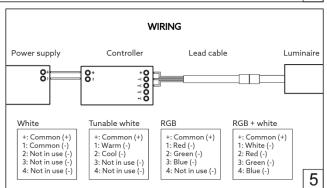
- Installation must be carried out by a qualified professional.
- Before installing, make sure that electrical power is turned OFF.
- Before installing, make sure that the fixing area can bear the total weight o
  the luminaire.
- Pay attention to polarity when connecting the product.
- Do not operate if the luminaire has been damaged.
- To protect the surface from dirt and fingerprints, use protective gloves during installation.
- Warranty does not cover any damage caused by faulty installation and/or misuse.
- For further information, please contact Architape

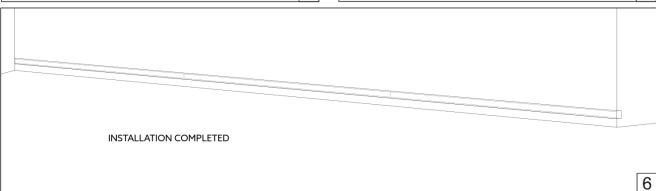












www.architape.co.uk