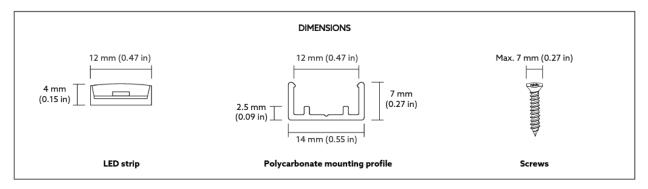



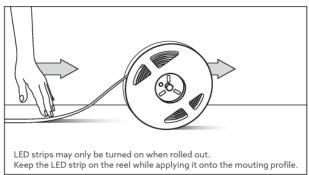
Architape IP67 Flexible Tape Installation Guide



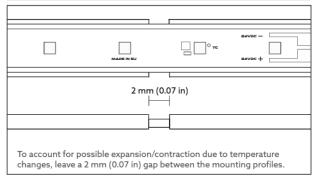
- Product installation must be carried out by a qualified professional.
- Before installing, make sure that electrical power is turned **OFF**.
- LED tapes must be installed in accordance with all applicable regulations & standards.
- LED tapes and components should not be subjected to any form of mechanical stress.
- Do not operate if the luminaire has been damaged.
- Installation/handling/sealing operating ambient temperature is +18°C to +35°C.
- During installation, use gloves to protect the surface from dirt and fingerprints.
- Product warranty does not cover damage due to faulty installation and/or misuse.
- For further information, please contact Architape.

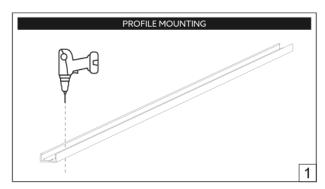


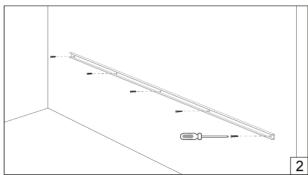














Architape IP67 Flexible Tape Installation Guide

